TagMaster Application guide: Identification of Industrial Vehicles

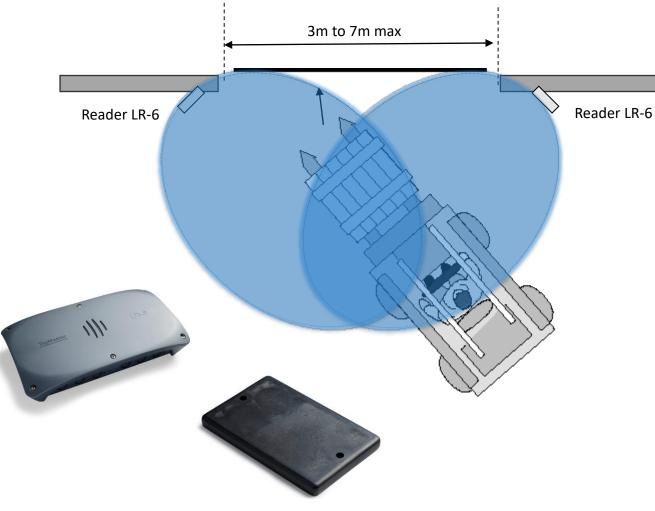






Forklift Identification 3m t Recommendations: Reader : 2x LR-6 Tag : MarkTag HD, mounted directly on the forklift. The driver can also be identified with a tag worn in a badge holder on top half of body. Reader location & orientation:

Directly on the wall at a height of approx. 2m -2.5m on each side of the door. Orientation approx. 45° towards the ground, pointing towards the middle of the path.



TagMaster

TAGITALIA

GENERALE

Forklift Identification

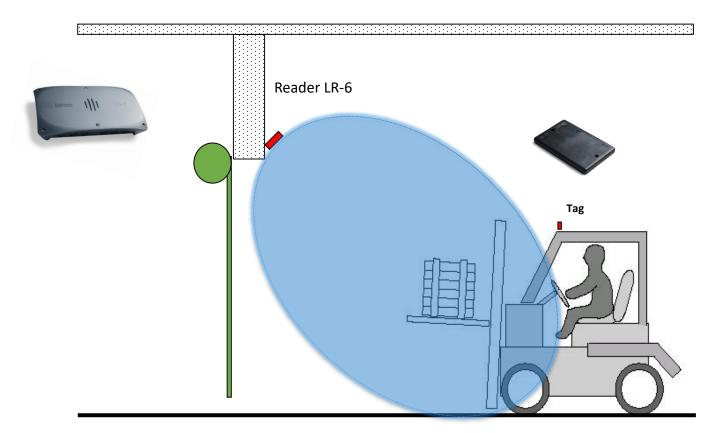
Recommendations:

Reader : 2x LR-6

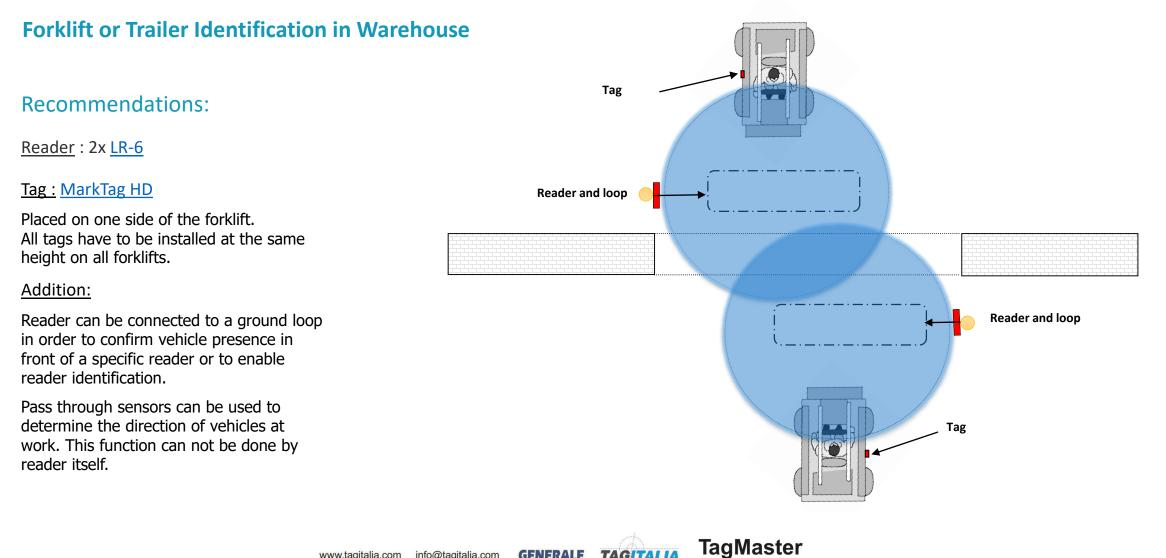
<u>Tag : MarkTag HD</u>, mounted directly on the forklift. The driver can also be identified with a tag worn in a badge holder on top half of body.

Reader location & orientation:

Directly on the wall at a height of approx. 2m -2.5m on each side of the door. Orientation approx. 45° towards the ground, pointing towards the middle of the path.









LEARN FROM REALITY

Forklift or Trailer Identification in Warehouse

Recommendations:

Reader : 2x LR-6

Placed on one side on a small pole at about 1m high, directly pointing at a 90° angle towards the trailer's path.

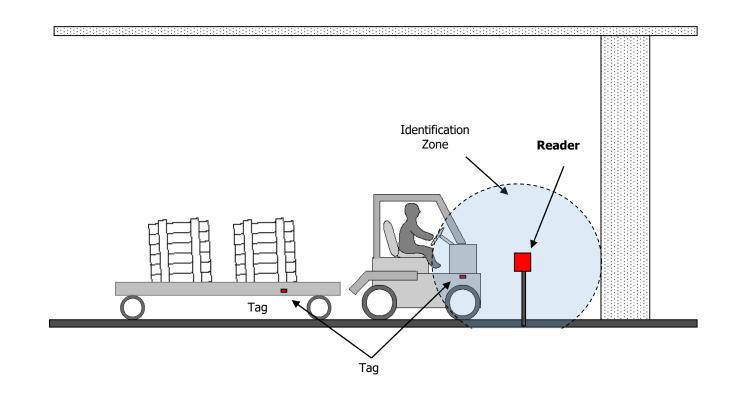
Tag : MarkTag HD

Placed on one side of the forklift. All tags have to be installed at the same height on all forklifts.

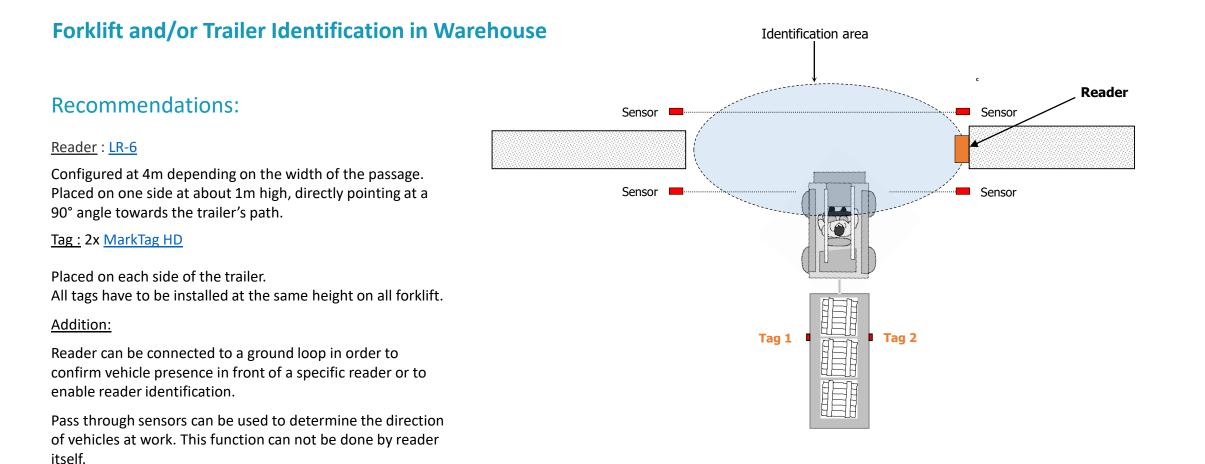
Addition:

Reader can be connected to a ground loop in order to confirm vehicle presence in front of a specific reader or to enable reader identification.

Pass through sensors can be used to determine the direction of vehicles at work. This function can not be done by reader itself.









Pallet Identification in Warehouse 3m to 6m Principles of identification: Two readers installed as shown, creating an identification area that covers the access zone. Reader Reader Configured at 4m, placed above the gate one on each side at approx. a height of 2,5m pointing towards the bottom of the opposite corner. Identification zone Placed on one side of the pallet.

Front view





info@tagitalia.com

www.tagitalia.com

Reader : 2x LR-6

Tag: MarkTag HD

Pallet Identification in Warehouse Principles of identification: **Reader mounted** in passage Two readers installed as shown, creating an identification area that covers the total access zone. Reader : 2x LR-6 Configured at 4m, placed above the gate one on each side Identification Tag at approx. a height of 2.5m pointing towards the bottom zone of the opposite corner. Tag: MarkTag HD Tag Placed on one side of the pallet.

Lateral view



Pallet Identification in Warehouse

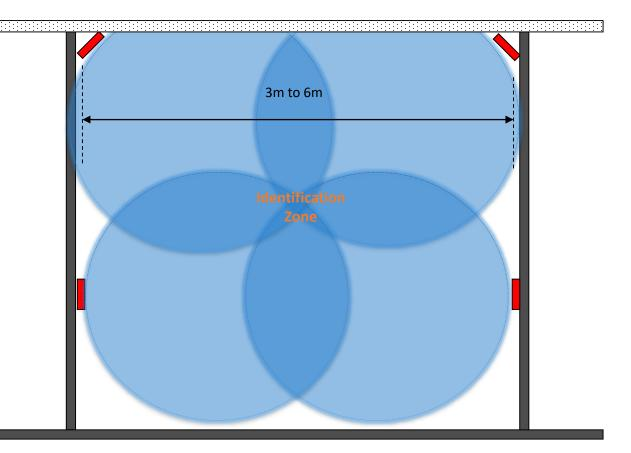
Principles of identification:

Four readers installed as shown, creating an identification area that covers the **total** access zone.

Reader : 4x LR-6

placed above the gate, on each side at a height of approx. 1.5m in the upper corners pointing towards the bottom of the opposite corner.

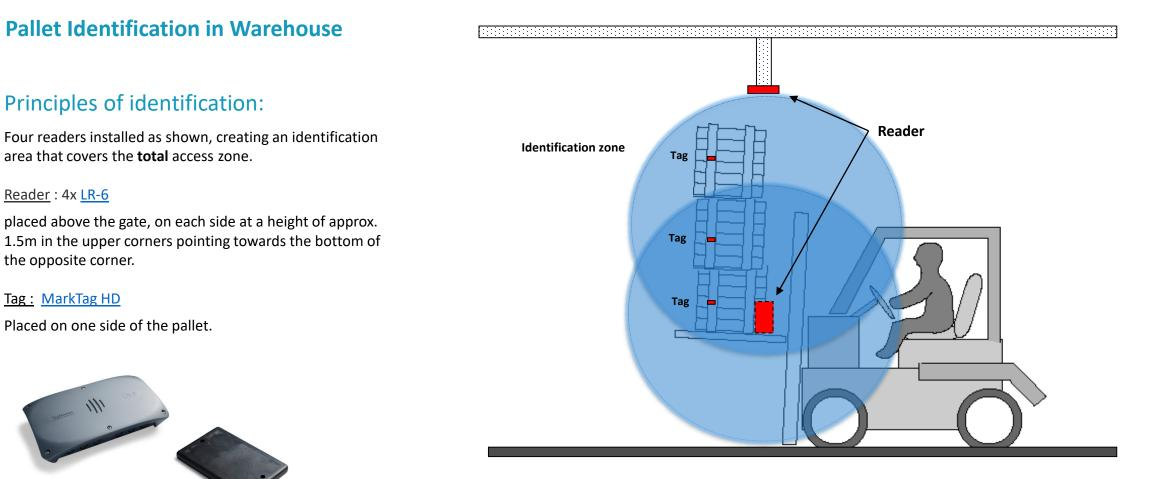




Front view







Lateral view





www.tagitalia.com info@tagitalia.com

Installation example:

